Ewe Management Handbook

Optimising Merino ewe nutrition to increase farm profit for the medium rainfall zone (WA)



ifetime VOOL more lambs, better wool, healthy ewes

Ewe Management Handbook

Optimising Merino ewe nutrition to increase farm profit

medium rainfall edition (WA)

The guidelines in this handbook have been designed specifically for Merino wool production systems in the medium rainfall zone of Western Australia with late July-August lambing. This zone typically has a winter dominant growing season with an annual rainfall of 450-600 mm, and pastures are mainly sub clover and annual grasses.



more lambs, better wool, healthy ewes















Authors

Mark Ferguson, Andrew Thompson, Darren Gordon and Mandy Curnow

Contributing editors

Ralph Behrendt and James Whale

Author: Curnow, Mandy (Cathrine Amanda)

Title: Ewe management handbook:

optimising merino ewe nutrition to increase profit / authors, Mandy Curnow, Andrew Thompson; editors, Ralph Behrendt, James Whale.

Edition: Medium rainfall zone (WA) ed.

Publisher: Albany, W.A.: Lifetimewool, 2008.

ISBN: 9780980344844 (pbk.)

Subjects: Merino sheep--Nutrition--Australia.

Merino sheep--Breeding--Australia. Ewes--Nutrition--Requirements--

Australia.

Other Authors/Contributors:

Thompson, Andrew Nathan.

Behrendt, Ralph.

Whale, James Carrington.

Dewey Number:

636.31450994

© lifetimewool 2008

This publication is copyright. No part may be reproduced by any process except in accordance with the provisions of the Copyright Act 1968

Production Editor: Lucy Kealey, Kealey Clark Pty Ltd Design & Layout: Victoria Griffin, Griffin Graphics Printer: West Print Management

Trinicer. West Trine Manager

Disclaimer

The Department of Primary Industries Victoria and the State of Victoria, Australian Wool Innovation Limited, the Chief Executive Officer of the Department of Agriculture & Food and the State of Western Australia, lifetimewool and its partners accept no liability whatsoever by reason of negligence or otherwise arising from the use or release of this information or any part of it.

Contents

The lifetimewool project	4
Ewe condition and profitability	6
The 7-step reproductive cycle	7
1. Start of joining	8
2. Early to mid pregnancy	10
3. Late pregnancy	12
4. Lambing	14
5. Lactation	16
6. Weaning	17
7. Post weaning/pre joining	18
Ewe wool production	19
Profitability in Merino enterprises	21
Cost of missing targets	23
Impacts of condition score profile	26
Measure to manage	27
Glossary of terms and definitions	28
Optimum condition score profile	inside back cover
lifetimewool quick reference	back cover

This handbook is designed to be read in conjunction with the lifetimewool 'toolkit' which includes feed budgeting tables, condition score information and pasture photo standards for assessing pasture on offer.

Please visit www.lifetimewool.com.au for further details including pasture and animal targets.

The lifetimewool project

lifetimewool is a national project funded by Australian wool producers through Australian Wool Innovation Limited and state government departments of Victoria, Western Australia, New South Wales, South Australia and Tasmania.

Research from 2001 to 2004 at Austral Park, Coleraine, Victoria and Billandri, Kendenup, Western Australia formed the basis for the information in this handbook. In addition, the lifetimewool guidelines have been tested across five states at 18 paddock-scale research sites and more than 200 producer demonstration sites from 2003 to 2007. Hence, the information presented is derived from a large range of wool growing environments and a large range of Merino bloodlines.

Managing ewes to lifetimewool guidelines increases profits from Merino flocks. Breeding ewes play a pivotal role in the wool production enterprise and having them in the right condition at the right time will lead to:

- · improved ewe reproduction
- increased progeny fleece weight and lower fibre diameter
- · increased lamb survival
- improved ewe health and survival
- increased production and tensile strength of ewe wool
- more effective use of feed resources.

These production benefits give substantial gains in profit, particularly for producers running moderate to high stocking rates. The increase in profit



"lifetimewool has had a tremendous impact on our business and how we manage our ewes."

David Robertson, Austral Park, Victoria

due to implementing the new knowledge gained during the lifetimewool project may be as high as 30%.

The interactions between pasture growth patterns, stocking rate, time of lambing and production are complex. The optimum strategy and levels of profitability described in this handbook are generated by the new information from lifetimewool and MIDAS modelling (Kojonup model). The full report on the medium rainfall zone (WA) analysis can be found at www.lifetimewool. com.au/economics.aspx

lifetimewool research shows that there are substantial penalties for not having ewes in good condition by lambing. Ewes that are below optimal condition at lambing may have a significant cost on the sheep enterprise through decreased lamb survival and progeny production. At other times of the year, running fat ewes (over optimal condition at non-critical periods) can cost money through wasted feed

resources. Alternatively, running thin ewes in non-critical periods and then trying to regain condition on supplementary feed is difficult and prohibitively expensive.

The guidelines outlined in this handbook give wool producers an optimum strategy for managing ewes 'year in, year out' to maximise production, ensure healthy ewes and deliver efficient feed allocation. This strategy offers the most profitable option which balances costs with production gains and takes into account the impact of stocking rate.

This handbook also describes the seven important phases in the reproductive cycle of Merino ewes for which the lifetimewool project has quantified the impact of nutrition on the production of ewes and lambs. Ewe nutrition can be managed by monitoring and meeting targets for ewe condition score and feed on offer (FOO). These concepts are defined below. A glossary of other terms can be found on page 28.

Condition score (CS) - is an assessment of the amount of soft tissue (fat and meat) over the short ribs and backbone on a scale of 1 to 5. This assessment is independent of body weight. See page 27 for details on how to assess condition score of a sheep.

Feed on offer (FOO) - also known as pasture mass or herbage mass, FOO is the amount of pasture available for sheep consumption expressed in kilograms of dry matter per hectare (eg 1100 kg DM/ha).

"By following the data and recommendations we have in one season been able to lift our performance by an average of 25% or 4000 lambs."

Gordon Dickinson, Nareen Station, Victoria

Ewe condition and profitability

Ewe condition at lambing is very important as it sets up the likely progeny survival and lifetime performance. However, how the ewe gets to that condition is also very important as it affects profitability through the costs incurred to achieve that condition.

In the medium rainfall zone (WA), lambing in late July-August provides the best match of pasture availability to the energy needs of the ewe and lamb. This match allows more sheep to be run relative to lambing at other times of the year.

The optimum condition score profile for late July-August lambing flocks is:

- moderate loss of condition from joining to the 'break of season' as long as lost condition can be regained prior to lambing on green feed
- a target of CS 3.0 at joining.

The most important target for late July-August lambing flocks is to regain lost condition before lambing commences, giving highest profitability.

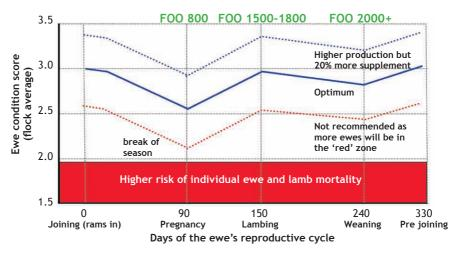
The mismatch of feed supply and demand means a lower stocking rate at a May (early) lambing. None the less, the optimum condition score profile for these flocks is:

- moderate loss of condition from the end of joining to mid pregnancy (day 90) to CS 2.6
- maintain CS 2.6 for late pregnancy and lambing, then ewes regain condition on spring green pastures.

The most important target for May lambing flocks is not to drop below the chosen lambing target.

Visit www.lifetimewool.com.au to download your copy of an optimum condition score profile.

Optimum condition score profile (for late July-August lambing, late pregnancy on green feed)



The 7-step reproductive cycle

There are seven important phases in the reproductive cycle of Merino ewes. The lifetimewool project has quantified the impact of nutrition on the production of the ewe and lamb in each of these phases. The cycle starts at joining (day 0), proceeds through lambing (day 150) and weaning (day 240), and finishes with the pre joining management of ewes.

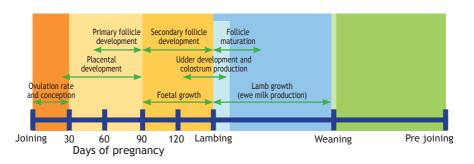
Management of ewe condition during each step of the cycle affects the following:

- conception success, reproductive rate, placental development, udder development and colostrum production of the ewe
- foetal growth of the lamb, including wool follicle development which influences wool production in the progeny
- ewe milk production, which influences lamb growth after birth.



For each of the seven steps of the reproductive cycle, the following sections of this handbook give recommendations for condition score targets, based on the condition score profile on page 6, and pasture targets, expressed as feed on offer (kg DM/ha FOO), defined on page 5. The impact of changes in the condition score profile on ewe and progeny production is detailed in the table on page 26.

The stages of pregnancy and lamb development in relation to the reproductive cycle of the breeding Merino ewe



1. Start of joining (day 0)



The condition score on the day of conception is the major predictor of reproductive rate and it is more important than changes in condition prior to joining.

Management recommendations (late July-August lambing)

Condition score target CS 3.0 over the joining period

Pasture target

1000 kg DM/ha dry FOO minimum, supplement ewes as required

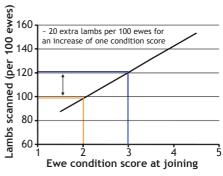


Ewes in better condition at joining conceive more lambs.

For each extra condition score at joining, on average, 20 more lambs are conceived per 100 ewes joined. Responses are greater in late lambing flocks than early lambing flocks but vary greatly (0-40) between Merino strains.

On poor pasture, ewes can lose one condition score over 35 days, therefore it is important to maintain ewe condition over the joining period to ensure maximum conception rates.

The relationship between ewe condition score and the number of lambs conceived



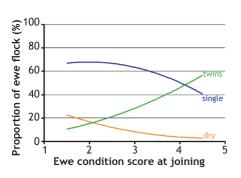
Knowledge of the relationship between condition score at joining and conception rates for an individual flock enables tailored management.

Where a flock's reproductive rate is very responsive to increased condition and more lambs will contribute to profitability, it may be worthwhile maintaining higher condition than recommended from weaning to the end of joining.

If reproductive rates are not responsive to increased condition at joining there will be little benefit in feeding to maintain a higher condition at joining.

Scanning ewes at day 90 for single and twin foetuses and comparing this with the condition score of the ewes at joining will enable assessment of the potential to increase reproductive rates in the flock (see www.lifetimewool.com.au for a worksheet on predicting reproductive rate response).

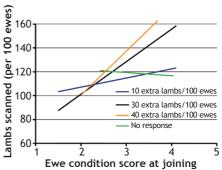
The effect of ewe condition at joining on the proportion of dry, single and twin bearers



If ewes are in poor condition (less than CS 2.0) at joining, those that do conceive are unlikely to be able to gain enough condition prior to lambing to ensure good survival rates for both ewe and lamb (see pages 14 and 15). Production outcomes for these ewes may be improved by drafting them from the main mob and giving them the best emerging green feed, after scanning.

Alternatively, consider not mating ewes that are in poor condition and run them as 'dries' for the season. The graph below shows the likely proportion of single or twin bearing ewes or dries in a flock for a given condition score. As condition at joining improves, the proportion of twin bearing ewes increases and the number of dries decreases.

The effect of ewe condition at joining on the reproductive rate for four flocks



2. Early to mid pregnancy (day 1-90)



The condition score during the early to mid pregnancy phase affects lamb birth weight, fleece weight and fibre diameter, and these effects on future wool production are permanent.

Management recommendations (late July-August lambing)

Condition score target

CS 3.0 - maintain at this score or allow maximum loss of 0.4 of a condition score if pre-lambing pasture targets (and therefore condition score targets) can be achieved

Pasture target

- at break of season: 700 kg DM/ha green FOO minimum - restrict grazing until at least this level is achieved to allow good pasture establishment. Supplementary feed will be required.
- by day 90: 700-900 kg DM/ha green FOO

Poor ewe nutrition during early to mid pregnancy reduces placenta size and lamb birth weight.

Poor ewe nutrition (loss of one condition score) during early to mid pregnancy will reduce lamb birth weight by up to 0.30 kg - smaller lambs are less likely to survive the first 48 hours after birth.

Ewe nutrition in early pregnancy will affect the ability of the ewe to reach late pregnancy condition targets. Starting from a very low condition in early pregnancy will not give the ewe enough time to gain condition in time for lambing, potentially reducing the chances of lamb and ewe survival.

The lamb's future wool production is affected by ewe nutrition during early to mid pregnancy and the effects on the developing lamb are permanent.

Poor ewe nutrition during early to mid pregnancy increases the fibre diameter and decreases fleece weight of the progeny reducing fleece value for the lifetime of the progeny.

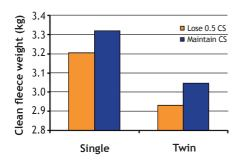
Lambs from ewes fed to maintain condition to mid pregnancy produce 0.1 kg per head more wool and up to 0.2 micron finer wool than lambs from ewes allowed to lose 0.5 of a condition score.

Twin lambs have significantly lower fleece weight and broader fibre diameter than single lambs, at high and low nutrition. Small losses in condition score during early to mid pregnancy can be overcome by gains in ewe condition in late pregnancy.

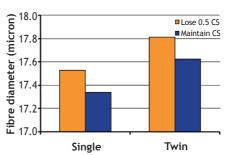
Due to the cost of supplementary feed required to maintain the condition of a ewe, a controlled loss of condition (maximum of 0.4 of a condition score) until the break of season is the most cost effective approach, so long as condition is able to be recovered in late pregnancy on green feed. This will often require tactics such as deferred grazing.

Consider scanning ewes for singles or twins at day 90 to allow for separate management throughout late pregnancy and lactation.

The effect of maintaining and losing condition score during early to mid pregnancy on progeny clean fleece weight



The effect of maintaining and losing condition score during early to mid pregnancy on progeny fibre diameter



3. Late pregnancy (day 90-150)



The condition score in late pregnancy can influence the growth of the foetus as well as secondary wool follicles, which directly influence the density and fineness of the fleece.

Management recommendations (late July-August lambing)

Condition score target

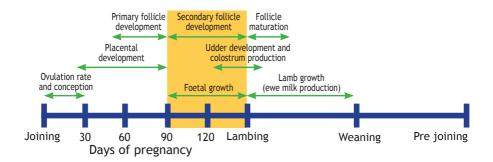
- single ewes CS 3.0 by lambing
- · twinning ewes CS 3.0+ by lambing

Pasture target

 Increasing from 800 kg DM/ha green FOO at day 90 to at least 1500 kg DM/ha by lambing Good nutrition in the late pregnancy phase ensures that optimal birth weights and other pregnancy targets can be achieved.

Most of the growth of the developing lamb occurs in the last 50 days before birth.

Ewe nutrition (gaining one condition score) during late pregnancy has a greater impact on lamb birth weight (up to 0.45 kg), than nutrition in early pregnancy.



The amount of FOO during late pregnancy and lactation affects the nutrition of the ewe and the fleece characteristics of her progeny.

The ewe's energy requirement increases by 50% for single bearers and 80% for twin bearers by lambing. To increase her intake the ewe must have higher amounts of FOO available.

The effects of loss of ewe condition on progeny birth weight, fibre diameter and fleece weight, prior to day 90, can be overcome by returning the ewe to target condition by lambing.

Good nutrition in late pregnancy is required to achieve high secondary wool follicle density, which leads to lower fibre diameter and higher fleece weight - these effects are for the life of the progeny.

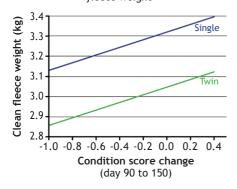
Secondary follicles are the most important part of the wool-producing skin, having a direct influence on the density and fineness of the fleece. The higher the follicle density the lower the fibre diameter.

Good nutrition in late pregnancy can achieve up to a 0.2 micron reduction in fibre diameter and a 0.1 kg increase in clean fleece weight for each gain of 0.5 of a condition score.

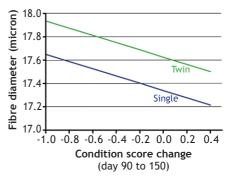
Single and twin bearing ewes can be managed to their specific feed requirements, if the flock is pregnancy scanned.

Single and twin lambs are equally affected by nutrition of the ewe during pregnancy, however twins will always have lower production than singles due to extra nutritional competition.

The effect of changes in condition score in late pregnancy on progeny clean fleece weight



The effect of changes in condition score in late pregnancy on progeny fibre diameter



4. Lambing (day 150)



The condition score of the ewe at lambing influences birth weight and survival of the lamb.

Management recommendations (late July-August lambing)

Condition score target

- single ewes CS 3.0
- twinning ewes CS 3.0+

Pasture target

- single ewes 1500 kg DM/ha green FOO
- twinning ewes 1800 kg DM/ha green FOO

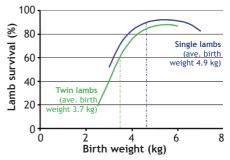
The first 48 hours of a lamb's life are critical - around 90% of lamb mortality from birth to weaning occurs within this period.

The survival of single and twin born lambs is mostly affected by birth weight, which in turn is influenced by the ewe's condition over pregnancy with late pregnancy being the most important phase.

The optimum birth weight for lamb survival is between 4.5 and 6.0 kg.



The relationship between lamb birth weight and survival



Having ewes in condition score 3.0 at lambing ensures that survival and production are at high levels.

Ewe condition has its largest effect on birth weight in late pregnancy. Losing condition in early pregnancy and regaining *all* lost condition in late pregnancy can lead to higher birth weight and survival. It is however, only profitable to do this using green feed.

Twin lambs are much more sensitive to changes in ewe condition score and twinning ewes should be given higher priority when feed supply is limiting. Higher condition score of the twinning ewe at lambing (CS 4.0 compared to CS 3.0) can mean an increase in lamb survival of more than 10%.

On-farm case studies of lamb survival in Victoria show that 15-20% more lambs survive when born to ewes of CS 3.0-3.5, compared with ewes of CS 2.0-2.5.

Poor nutrition and low condition score have detrimental effects on ewe and lamb behaviour, contributing to increased lamb mortality. Ideally the ewe and lambs should remain at the birth site for at least six hours.

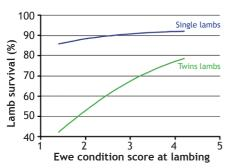
Ewe mortality can be a serious issue when condition score falls below 2.0 during late pregnancy or at lambing.

Maintaining adequate ewe condition to avoid mortality is especially important where there is likely to be poor weather conditions and/or low pasture feed availability.

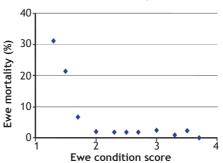
Any individual ewe whose condition score is less than 2.0 prior to lambing should be managed separately and have increased access to good feed. Twinning ewes are more likely to be in danger than single bearing ewes, with at least 2-3% higher mortalities for the same condition score.

Ewes in condition score over 4.0 (particularly single ewes in a good year) may be at increased risk of having lambing difficulties (dystocia).

The relationship between ewe condition at lambing and lamb survival



The effect of condition score at lambing on ewe mortality



5. Lactation (day 150-240)



Ewes in good condition during lactation produce more milk, which means larger lambs with higher survival and growth rates.

Management recommendations (late July-August lambing)

Condition score target CS 2.7-3.0

Pasture target

- single ewes 2000 kg DM/ha green FOO
- twinning ewes 2500 kg DM/ha green FOO

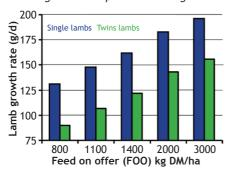
Feed on offer (FOO) during lactation is the main factor driving lamb growth rates.

Improved ewe nutrition through lactation means bigger weaners and better weaner survival.

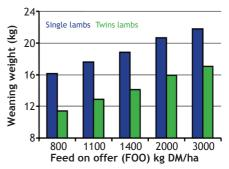
Ewes in good condition will use fat reserves and pasture to provide high lactation levels, and will tend to lose condition over lactation.

Ewes in poor condition will have poorer milk production resulting in lower lamb growth rates.

The effect of FOO during lactation on lamb growth rate prior to weaning



The effect of FOO during lactation on lamb liveweight at weaning



6. Weaning (day 240)



Lamb liveweight at weaning is a very important factor for weaner survival.

Management recommendations (late July-August lambing)

Condition score target CS 2.5-2.7 (ewes)

Pasture target 2000 kg DM/ha green FOO or more

Weaning liveweight target 45% of adult liveweight

Ewe condition score profile throughout pregnancy for four farms

Farm	Ewe n	nortality	Weaning rate
1	1	.1%	85%
2	2	2.3%	84%
3	1	.7%	64%
4	13	2.0%	52%
3.5 -	1		
			Farm 1 Farm 2
Φ	\		Farm 3
Ö 3.0 -			Farm 4
tion s			
년 2.5 -			
2.0 -	Joining	Mid pregr	nancy Lambing

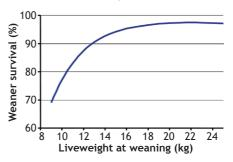
Lambs should be weaned at no later than 14 weeks from the start of lambing and 45% of adult liveweight for medium Merinos.

Weaners need to achieve positive growth rates through summer, autumn and into winter to ensure high survival. There are no benefits to either ewe or lamb from delaying weaning past 14 weeks.

Preferential treatment (including supplementary feeding) of light weaners less than about 45% of adult liveweight should be standard practice.

Case studies have shown that low condition score at joining and lambing significantly reduces weaning percentages.

Liveweight at weaning and survival of Merino weaners (45 kg SRW) to 12 months



7. Post weaning/pre joining (day 240-365)



The period from weaning to joining is important to get ewes in the right condition for mating.

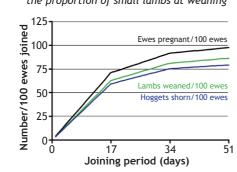
Management recommendations (late July-August lambing)

Condition score target CS 3.0+

Pasture target

- above 2000 kg DM/ha green FOO
- above 1000 kg DM/ha dry FOO to preserve ground cover, supplement dry ewes as required

Longer joining makes little difference to the number of lambs weaned but increases the proportion of small lambs at weaning



The more time on high quality green feed post weaning, the lower the cost of achieving condition targets prior to joining.

Ewes need to be in CS 3.0-3.5 at joining to achieve high reproductive rates (if they are a responsive flock) and to ensure that good condition can be achieved by the following lambing in the most cost effective way.

Monitor ewes for condition at least twice during this period.

Make the best use of pasture to put weight back onto ewes immediately after weaning. Ewes can then be allowed to lose weight gradually in summer and autumn to CS 3.0.

Once the ewe is below CS 3.0 it is difficult and expensive to lift condition of stock when pasture has dried off and pasture quality has decreased.

Feed budget and plan to start supplementing ewes to maintain condition before they slip below target condition scores.

Ewe wool production

Wool contributes about 60% (in a specialist wool system) and 30% (in a first cross lamb production system) to the gross income of a sheep production enterprise in the medium rainfall zone (WA), and breeding ewes make up more than 50% of the flock. Wool production of ewes is closely related to their condition score profile during pregnancy and lactation with four assessments of condition score (joining, mid pregnancy, lambing and weaning) predicting the quantity and quality of the ewe wool clip with 80% accuracy.

Ewes have particularly variable wool growth rates, compared with wethers, due to the added burden of pregnancy and lactation. This affects clean fleece weight, fibre diameter, staple length and staple strength.

The influence of FOO

Feed on offer above 2000 kg DM/ha usually maximises feed intake. At these levels of FOO wool growth is usually

maximised irrespective of the stage of pregnancy or lactation. Liveweight growth and wool growth is reduced when FOO is less than 2000 kg DM/ha.

The influence of condition score

Condition score of the ewe during pregnancy and lactation affects clean fleece weight and mean fibre diameter (see table below). One condition score change over the whole of pregnancy equals a change of about 0.7 kg of clean fleece weight and 0.9 of a micron in mean fibre diameter. Ewes that lose 0.5 of a condition score during early pregnancy and regain that condition by lambing will produce a similar clean fleece weight and fibre diameter to ewes that maintained condition throughout pregnancy.

The effect of condition score change during early pregnancy is similar to late pregnancy effects on ewe clean fleece weight and the relationship is linear.

Effects on ewe wool production

Effect on	-	0.5 of a condition od of pregnancy	Cumulative effect of losing 0.5 of a condition		
ewe production	Early to mid (Day 0 to 90)	Mid to late (Day 90 to 150)	score by day 90 then regaining that condition by lambing		
Clean fleece weight (kg)	-0.35	-0.32	-0.03		
Fibre diameter(µm)	-0.50	-0.40	-0.10		

The effect of condition score changes on staple strength

Staple strength is affected by nutrition, and thereby condition score, due to the variation in fibre diameter along the wool staple (see graph to right). The key determinant of staple strength is the minimum fibre diameter. A one micron change in minimum fibre diameter is normally associated with a change in staple strength of about 4-5 N/ktex.

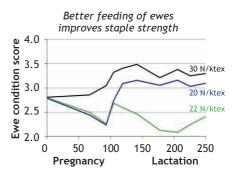
The impact of staple strength on price is very dependant on the position of the break along the staple (the point of minimum diameter) and the time of shearing in relation to the position of the break. There is little impact if shearing occurs close to when the minimum fibre diameter occurs and a large impact if shearing occurs when the point of minimum fibre diameter is in the middle of the staple.

For late July-August lambing ewes shorn in spring/summer, a loss of one condition score during early to mid pregnancy can reduce staple strength by 5 N/ktex. Further, gaining one condition score in late pregnancy after

losing one in early pregnancy will reduce staple strength by another 2-3 N/ktex, so this wool can be 7-9 N/ktex weaker than that where ewes maintained condition score throughout pregnancy.

A loss of 0.5 of a condition score in early to mid pregnancy reduces staple strength of both single and twin bearing ewes by 2.5 N/ktex (November shearing).

Lamb survival and rearing rank are also important in determining the staple strength of ewe wool. The more even the nutritional stress (and hence fibre diameter variation along the staple) during pregnancy and lactation, the higher the staple strength is likely to be. Thus for example, ewes that carry and raise a single lamb will tend to have the highest staple strength, while ewes that carry twins and lose both lambs will have the lowest staple strength.



Profitability in Merino enterprises

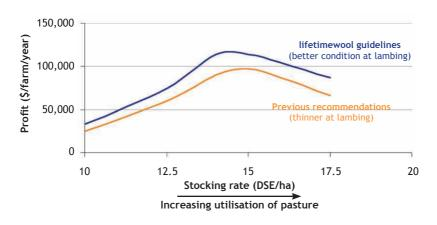
Profitability in Merino enterprises is driven by several key factors including stocking rate and the amount of pasture grown and utilised. Matching the time of lambing to maximum pasture availability allows higher stocking rates and pasture utilisation to be achieved, thereby increasing profit. The availability of pasture affects the condition of the ewe, which in turn directly affects production factors including lamb survival and the wool production of both the ewe and her progeny.

Late July-August lambing in the medium rainfall zone (WA) provides the best match of pasture availability to the energy needs of ewes and lambs. This match lifts pasture utilisation and allows stocking rate to be increased.

May (early) lambing for Merino flocks has a profitability that is considerably lower due to the mismatch of pasture availability and maximum feed requirements of the ewe flock. This lowers the stocking rate that can be run and therefore reduces the profitability in the order of 70%.

The graph below illustrates the impact of stocking rate on whole farm profit for late July-August lambing flocks and shows that the new guidelines from lifetimewool can further increase profitability in the order of 15%, particularly up to the optimum stocking rate of 14.3 DSE/ha for the model farm.

The effect of lifetimewool on profitability (medium rainfall zone: late pregnancy on green feed)



Ewe condition has a significant effect on profitability at any stocking rate.

Increasing stocking rate without adequate nutrition for ewes may reduce lamb survival and wool production, which in turn may limit profitability. Inadequate nutrition can limit profitability at any stocking rate.

Before lifetimewool defined the effects of ewe condition on fleece production and lamb mortality, it was assumed that running ewes thinner and losing more weight over the autumn and during pregnancy meant more money through savings in feed costs. We now know there are substantial penalties for not having ewes in good condition for lambing. These impacts must be included when evaluating the financial implications of different management strategies for ewe flocks.

Ewe condition during pregnancy affects the progeny's lifetime production.

Lamb birth weight, survival and progeny fleece value are closely related to ewe condition during pregnancy, and particularly her condition at lambing.

During pregnancy, the effects of ewe condition on progeny birth weight, survival and wool production are additive. That is, the impacts of nutrition in early to mid pregnancy can be added to the impacts of nutrition in late pregnancy. Even though the impacts appear small at each phase, they can add up to a large impact on profitability for that lambing. The effects on fleece value are permanent for the lifetime of the progeny. Use the table on page 26 to assess the impact on production of a range condition score profiles over pregnancy.



Cost of missing targets

Late July-August lambing

The optimum condition score profile for late July-August lambing flocks is:

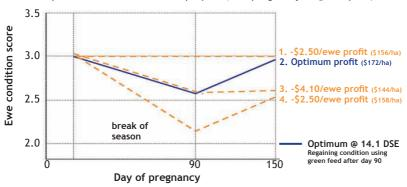
- moderate loss of condition from joining to the 'break of season' provided the lost condition can be regained prior to lambing on green feed
- a target of CS 3.0 at joining.

The most important target for ewe flocks is to regain the condition lost in early pregnancy before lambing commences. The economic modelling suggests that this option will yield \$172/ha (profile 2 below). Meeting this target gives optimum profitability.

Failing to reach the condition score target for lambing will decrease the value of the ewe's production (per head) by \$16 per condition score below the target. Missing the lambing target has a much larger impact than missing the joining target. In fact it is more important to regain any lost condition by lambing, whatever the joining condition score, than to aim for a higher joining condition score and fail to regain all lost condition by lambing.

Maintaining ewes at their joining condition throughout pregnancy is moderately expensive (approximately \$2.50/ewe less profitable compared with losing and regaining condition) due to extra hand feeding over autumn (profile 1). However, this is still more profitable than losing condition in early pregnancy and failing to regain it in the last third of pregnancy (profile 3).

Profitability of the optimum condition score profile (no. 2) compared with other condition profiles (late pregnancy on green feed)



If ewes are allowed to lose 0.8 of a condition score over autumn and only regain half of what was lost by lambing (profile 4), \$2.50/ewe less profit will be achieved compared to following the optimum profile (profile 2). If ewes continue to lose condition throughout pregnancy to be around CS 2.0 at lambing, the risk of death of ewes and lambs is dramatically increased.

Running lower stocking rates

Many benchmarking studies confirm that stocking rate is the primary profit driver in the sheep enterprise. However, producers may choose to run flocks at stocking rates lower than recommended for maximum profitability for many legitimate reasons. The condition score profile recommended by lifetimewool enables producers to identify the opportunities to safely lift stocking rate during periods when condition score targets are being met easily. Where lower stocking rates are preferred, it also pays to follow the same shaped profile as the optimum, but at a higher overall condition, ie joining in CS 3.3, losing 0.4 of a condition score and regaining all lost condition by lambing.

In seasons when the peak condition of ewes prior to joining is above CS 3.0, it is worthwhile following the same, general trend of losing 0.4 of a condition score from the end of joining to the break of season (see condition score profile on page 6) and then

regaining that condition by lambing. This is preferable to losing more condition, eg 0.8 of a condition score, and then regaining only some of the lost condition at lambing in an effort to follow the profile exactly. That is, profit is driven more by the shape of the condition score profile than by its starting point at joining.

The difference between these two scenarios is \$14/ha. There is a \$176/ha profit in the first instance (ie CS 3.4 at joining, 3.0 by the 'break', 3.4 at lambing) compared to \$162/ha profit for the latter (ie CS 3.4 at joining, 2.6 by the 'break', 3.0 at lambing). However, continuing to run ewes at the higher flock condition score in an average or poor season will give lower profitability compared to running ewes at the optimum profile, as the higher production gains will be offset by the higher cost of feed supplementation.

May (early) lambing

The optimum condition score profile for May (early) lambing flocks on dry feed is:

- moderate loss of condition from the end of joining to mid pregnancy (day 90) to CS 2.6
- maintain CS 2.6 for late pregnancy through lambing, allowing ewes to regain condition on spring green pastures.

The most important target for May lambing ewe flocks is to not to drop

below the chosen lambing target. Meeting the lambing target gives optimum profitability, due to balancing supplementary feeding rates with production from the ewe and lamb, and maximises stocking rate at this time of lambing. The economic modelling indicates that whole farm profit is \$68/ha.

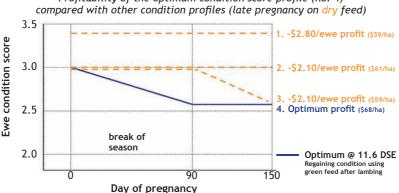
Dropping below the lambing target before lambing is unprofitable due to the costs of hand feeding to regain condition or accepting the penalties of lambing in too low a condition. Maintaining ewes at their joining condition throughout pregnancy is moderately expensive (approximately \$2.10/ewe or \$7/ha less profitable compared with losing and then maintaining condition) due to extra hand feeding (profile 2).

If ewes are mated and maintained in a higher condition (profile 1), \$2.80/ewe less profit will be achieved compared

to following the optimum profile (profile 4). If ewes continue to lose condition throughout pregnancy to be around CS 2.0 at lambing, the risk of death of ewes and lambs is dramatically increased.

Running lower stocking rates

The condition score profile recommended by lifetimewool enables producers to identify the opportunities to safely lift stocking rate during periods when condition score targets are being met easily. Where lower stocking rates are preferred, it also pays to follow the same shaped profile as the optimum. In seasons when the peak condition of ewes prior to joining is above CS 3.0, it is worthwhile following the same, general trend of losing 0.4 of a condition score from the end of joining to the break of season (see condition score profile on page 6) and then maintain that condition by lambing.



Profitability of the optimum condition score profile (no. 4)

Impacts of condition score profiles throughout pregnancy on ewe and progeny production

- The blue row shows ewe production and progeny production when the ewe is maintained at condition score 3.0 throughout pregnancy.
- All other figures show the **difference** in production when condition score throughout pregnancy differs from 3.0. These figures relate to the genotype of a medium Merino (50 kg SRW) ewe with 4 kg CFW and 20.5 µm wool.

Condit	Condition score profile	profile		Ewe D	Ewe production			_	Progeny production	duction		
joining	day 90	lambing	CFW (kg)	FD (µm)	FD (µm) Mortality (%)	Reprod. rate (%)	CFW singles (kg)	CFW twins (kg)	FD singles (µm)	FD twins (µm)	Survival singles (%)	Survival twins (%)
3.0	3.0	3.0	4.1	20.5	3.2	120	3.4	3.1	17.6	18.1	91	71
Condit	Condition score profile	profile :	Diff	erence in pared to at	Difference in ewe production compared to ewes maintained at CS 3.0	luction Itained		Differe	Difference in progeny production compared to ewes maintained at CS 3.0	ny product maintaine 0	rion ed	
joining	day 90	lambing	CFW (kg)	FD (µm)	FD (µm) Mortality (%)	Reprod. rate (%)	CFW singles (kg)	CFW twins (kg)	FD singles (µm)	FD twins (µm)	Survival singles (%)	Survival twins (%)
	c	2.0	9.0-	9.0-	3.2	-11	-0.1	-0.1	0.2	0.2	-13	-28
	7.0	2.5	-0.3	-0.2	0.8	-11	-0.1	-0.1	0.0	0.0	-3	9-
2.5		2.0	9.0-	9.0-	3.2	-11	-0.1	-0.1	0.2	0.2	-17	-35
	2.5	2.5	-0.3	-0.2	0.8	-11	-0.1	-0.1	0.0	0.0	-5	-12
		3.0	0.1	0.3	0.0	-11	0.0	0.0	-0.2	-0.2	c	7
		2.0	-0.7	9.0-	3.2	0	-0.2	-0.2	0.3	0.3	-19	-39
	2.5	2.5	-0.4	-0.2	0.8	0	-0.1	-0.1	0.2	0.2	9-	-15
c		3.0	-0.0	0.2	0.0	0	0.0	0.0	0.0	0.0	2	2
3.0		2.5	-0.3	-0.2	0.8	0	-0.1	-0.1	0.2	0.2	6-	-21
	3.0	3.0	0	0	0	0	0	0	0	0	0	0
		3.5	0.3	0.7	-0.1	0	0.1	0.1	0.0	0.0	2	16
		2.5	-0.4	-0.2	8.0	11	-0.1	-0.1	0.3	0.3	-11	-24
	3.0	3.0	-0.1	0.2	0.0	7	0.0	0.0	0.2	0.2	-	-2
, 1		3.5	0.2	9.0	-0.1	11	0.0	0.0	0.0	0.0	2	14
0.0		3.0	-0.1	0.3	0.0	1	0.1	0.1	0.2	0.2	٠-	ø,
	3.5	3.5	0.3	0.7	-0.1	7	0.0	0.0	0.0	0.0	4	10
		4.0	9.0	8.0	0.1	11	0.1	0.1	-0.2	-0.2	7	23
Source: Value	es based on l	Source: Values based on lifetimewool experimental data. CFW = clean fleece weight, FD = fibre diameter.	periment	al data. CFW	= clean fleece	weight, FD = 1	fibre diameter.					

Measure to manage


Managing ewes to meet production targets or to achieve acceptable welfare targets relies on knowing the condition of the ewe. It is very difficult to visually estimate ewe condition or a mob's condition in the paddock - only large changes can be noticed and by the time changes are noticed it may be too late to change management or feeding regimes. Liveweight measurement or condition scoring can be used to assess condition. Condition scoring is recommended because liveweight measurement can be misleading during pregnancy (due to the weight of the foetus) and it doesn't account for frame size of the animal. The ewe's condition score is independent of her frame size*.

Condition scoring is a simple yet effective tool that gives an accurate measure of the ewe's nutritional

status. Only a small proportion of the mob needs to be assessed (25 random animals). Condition scoring uses estimates of the flesh cover on the spine and over the ends of the short ribs and the fullness of the eye muscle between the two. Full details on this method can be found in the toolkit or at www.lifetimewool.com.au

Knowing the condition of the ewe flock allows decisions to be made on feeding regimes, pasture budgeting and predictions of production from the ewe and progeny. For example if the lambing target condition score was missed by a condition score of one then predictions can be made on the subsequent wool production of the progeny; or if joining targets weren't achieved, the proportion of twinning ewes in the flock can be estimated.

*The effect of frame size is accounted for in feed budget tables by defining the Standard Reference Weight (SRW) of the sheep; that is, the liveweight of the sheep, fleece and conceptus free in CS 3 (forward store condition).





Ewes in condition score 3 have full eye muscle and no excess fat but the short ribs and spine are well covered.

Condition score 3

Condition scoring ewes at key times enables good feeding decisions

Glossary of terms and definitions

Condition score (CS) - is a manual assessment of the amount of soft tissue (fat and meat) over the short ribs and backbone on a scale of 1 to 5. This assessment is independent of body weight.

Dry sheep equivalent (DSE) - Equivalent to one dry ewe or wether maintaining weight at approximately condition score 3.0.

Fat score - Fat scores are based on actual soft tissue depth at the GR site, which is situated 110 mm from the midline over the 12th rib. Scores vary from fat score 1 (leanest) to fat score 5 (fattest). It is not considered a suitable method for assessing the condition of adult ewes.

Feed on offer (FOO) - Also known as pasture mass or herbage mass, this is the amount of all above ground pasture available for sheep consumption expressed in kilograms of dry matter per hectare (eg 1100 kg DM/ha).

Liveweight - The empty body weight of sheep weighed in kilograms and adjusted for weight of wool. In pregnant ewes, it is important to use the conceptus-free liveweight.

Maintenance feeding - The level of feeding required to maintain liveweight of a dry ewe or wether.

Metabolisable energy (ME) - This is the energy available for use by the animal from a feed after taking into account the digestibility of the feed. It is expressed in megajoules per kilogram (MJ/kg).

Pregnancy - The period of embryo and foetal development from conception to lambing, characterised by three phases during which ewe nutrition can have significant effects on lamb survival and performance:

- early from joining to approximately day 50
- mid from day 50 to day 90
- late from day 90 to lambing (day 150).

Primary follicles - These are the first wool follicles that begin development in the foetus at about day 60 of pregnancy.

Secondary follicles - These are the second type of wool follicles that form in the foetal skin from about day 90 of pregnancy.

SRW (Standard reference weight) - The weight of a sheep when mature, not pregnant, bare shorn and with a condition score of 3.0.

Useful references

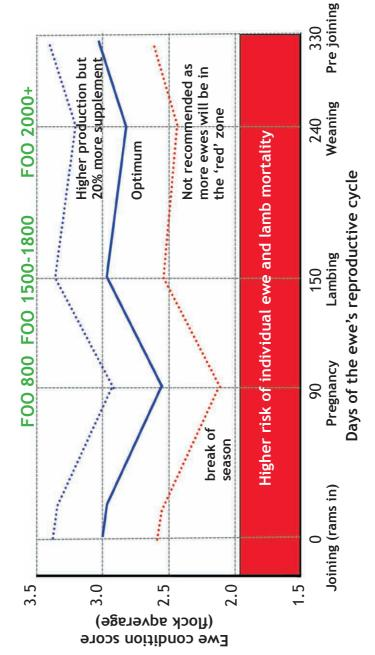
lifetimewool toolkit - available from www.lifetimewool.com.au or Mandy Curnow, Department of Agriculture & Food WA, 08 9892 8422

Lambing Planner - Department of Agriculture & Food WA, available from Albany Office 08 9892 8444 or email mcurnow@agric.wa.gov.au

Making More From Sheep - available from AWI Helpline on 1800 070 099

Optimum condition score profile

(for late July-August lambing, late prenancy on green feed, annual pastures WA)



Please visit www.lifetimewool.com.au to print out your own copy of this profile or a May lambing profile, and to access feed budgeting tools and pasture photos.

lifetimewool quick reference guide

Management guidelines	Ewes CS 3.0 or above to maximise lambs conceived Consider not mating ewes if below CS 2.0	Allow slow loss to CS 2.6 if late pregnancy pasture target can be met	Maintain CS 3.0 to efficiently use energy reserves and supplements	Reach CS 3.0 or regain all lost condition from early pregnancy on green feed. Defer pastures to meet pasture target if necessary	Lamb and ewe survival is maximised in ewes of CS 3.0-3.5. Ewe mortality doubles at CS 1.5	Increased ewe nutrition improves lamb growth rate and increases weaner survival	Have weaners 45% of adult liveweight by weaning Draft off light weaners and supplement preferentially	Maximise weaner growth rates on green pasture Maximise ewe liveweight gain on green pastures prior to next joining	Check ewe condition score to ensure ewes don't get below CS target for joining
Pasture target kg DM/ha green FOO	> 1000 dry	700-900 by day 90	if target can't be met	increasing to 1500 by lambing	1500 singles 1800 twins	2000 singles 2500 twins	> 2000 for ewes	> 2000 for ewes	> 1000 dry
CS target	3.0	2.6	3.0	3.0	3.0	2.7+	2.5+	3.0	3.0
Day/s	0	1-90		90-150	150	150-240	240	240-290	290-365
Phase	Joining	Early to mid pregnancy		Late pregnancy	Lambing	Lactation	Weaning	Post weaning	Pre joining
Step	-	2		m	4	Ŋ	9	7	